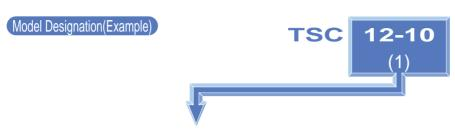
# **Tube Stripper Cutter**

## Features

- With this cutter, tube covers can be cut according to the insertion length of the Fitting series.
- Cutting is easy with this lightweight resin cutter.



#### (1)Applicable tube

code	8-6	}	12-10				
Applicable tube	FB 0640	FB 0860	FB 1075	FB 1290			
Covering cut length	16.5	17.5	20	23.5			

# Detailed Safety Instructions

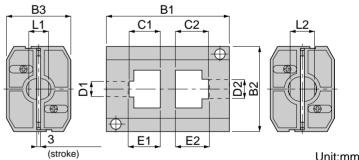
Before using the PISCO device, be sure to read the "Safety Instructions", "Common Safety Instructions for Products Listed in This Manual" on pages 23~24 and "Common Safety Instructions for Tubes" on page 551.

# **⚠** Caution

1. This cutter is specifically designed for use with the PISCO Spatter Tube. Do not use it to cut sheath of wire, etc.

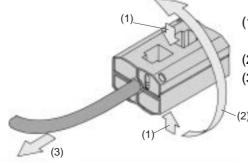






	V /													
Model	D1	D2	B1	B2	В3	L1	L2	Covering cut length		<b>⊑</b> 1	E2	E1	E2	Mass
								C1	C2	L!	LZ	' '	Γ2	(g)
TSC 8-6	8	10	65	45	35	9	11	16.5	17.5	17	18	8.4	10.4	66
TSC 12-10	12	14	75	48	39	13	15	20	23.5	20.5	24	12.4	14.4	81

## How to Use



- (1) Insert and squeeze the Spatter Tube in the Tube Stripper Cutter. (Squeezing stroke:3mm)
- (2) Turn the Tube or the Tube Stripper Cutter by more than half a turn.
- (3) Pull out the Tube, and you will see the cover cut off clean.